

activities

There are loads of things you can do to celebrate **World Thinking Day**! Check out the activities listed below which will help you to learn about hunger and poverty around the world.

To earn a World Thinking Day badge, **complete six activities** including at least one fundraising activity. The fundraising activities are marked with the title 'Fundraising idea!' but these are suggestions and you can substitute them with another fundraising activity. Badges are available to <u>purchase</u> and completing the activities is not compulsory.



Younger members: Cabbages. Try this game played by Brownies in Zimbabwe: The leader needs a tablecloth or blanket. When the leaders calls out 'Cabbages!', all the players must curl up in a tight ball like a cabbage and close their eyes. The leader covers one of the players with the blanket then asks the players to open their eyes. The players must work out which player is under the blanket. The first one to call out the right name is the winner!



Younger members: Dollar a day. MDG 1 states that extreme poverty is living on less than US \$1 per day. Find out how much that would be in your own currency and think what you could buy for this money.



Fundraising idea! Make a special wish box. Give up a treat and save the equivalent of \$1 per day, or \$1 per week, inside your wish box between 1 January and World Thinking Day. Alternatively, you can do this between World Thinking Day and the Centenary Celebration Day, 10 April.

Younger members: The sheep and the hyena. Play this lively game from Sudan. One player is the sheep, another is the hyena and the rest of the players are the fence. The 'fence' players hold hands and form a circle with the sheep inside the circle and the hyena on the outside. The 'fence' players must stay close together to stop the hyena from getting inside the circle. When the hyena breaks through, the game ends and two other players can become the sheep and hyena.



3

Learn about a country in sub-Saharan Africa, South East Asia or Central America. Maybe you can find a book that tells you about children's lives in different countries. With your friends, make up a short play about what it might be like to live in poverty there and perform it to your group.



Fundraising idea! Organize a talent night or showcase with your friends. Charge a small entry fee and donate it to the World Thinking Day Fund.



– World Thinking Day 2010

activities



6

Home-grown feast. Celebrate World Thinking Day by preparing a feast using food that has been produced locally. For example, plants that have been grown or meat that has been raised within your country or area. Could you spend a week only eating food that is produced within 160km/100 miles of your home? How can you find out where the food you eat was produced?

Life game. Everyone stands in a circle, with sweets or small pieces of fruit in the centre. Each person is given a card with a situation on it (eg. war widow with three children and very low income) with the number of sweets she is allowed to take. Everyone compares how many sweets they have at the end of the session. Discuss the different ways war can affect people's access to food.



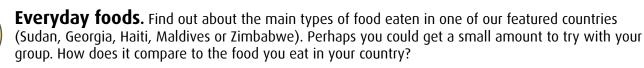
Fundraising idea! Make some sweet treats (with adult supervision where necessary) and sell them in your community.

Food shortages. Find out about food shortages in your country in the past. Think of a story about a girl living through a time of food shortages in the past. Write your story or tell it to your group.



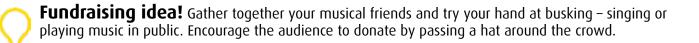
10

Khinkali dumplings. Khinkali is a popular traditional dish in Georgia. Mix together minced meat, onion and spices. Make a flour-and-water dough and roll out thin circles. Place a spoonful of the meat mixture in the centre of each circle and gather the edges together to form pleats. Boil the dumplings in salted water for 15 minutes. If you have Internet access, you can search for full details of the recipe. Try this recipe at your meeting or camp.



Fundraising idea! Hold a 'Rich world, poor world' dinner by selling tickets which are the price of a normal dinner. Sell 80 per cent red tickets, 20 per cent green tickets and ask everyone to sit together. Give those with red tickets a small amount of plain food (such as bread or rice and soup or water) and those with green tickets a more substantial meal. This can be an effective way to demonstrate the issue because green-ticketholders feel uncomfortable eating while others don't have as much food as them, and those eating the plain meal feel even more deprived when they see others eating a full meal. After the cost of the food has been removed, donate the rest to the World Thinking Day Fund.

Bodu Beru The traditional music and dance in the Maldives is named after the drum Bodu Beru. Find out about drum music around the world and give a short presentation to your group.





World Thinking Day 2010

activities

11

Fair play. Use this game to show the impact of uneven distribution of resources. Split into two groups, one team has twice as many players as the other. Lay out about 15 small items of food on a tray or table. Players have two minutes, trying to memorise them. Then the objects are covered and the players must write as many down as they can. The small group are those with access to resources, so each of them has a pen/pencil each, a sheet of paper, a chair, and perhaps even sits close to the objects; the larger group has only one pencil and has to stand some distance away. After the game, discuss how the two groups felt being treated so differently. Was it fair to do it this way? Can you think of examples when life is like this for your community or other communities?



What's fair trade? What does 'fair trade' mean? Why is it better to buy fair trade goods? Find out how to identify fair trade products and tell six friends about fair trade.

Fundraising idea! Hold a raffle and give away fair trade products as prizes.



My picture of poverty. What does it mean to live in poverty in your country? Find out about the situation where you live. Talk to your friends and family about the subject. Draw a picture to show what you have found out and display it at your meeting place.



Poverty and hunger: snakes and ladders. Take a 40 x 40cm piece of cardboard and divide it into 10 x 10 grid of squares. Number the squares from the bottom left square as 1 and going backwards and forwards up the board to the top left square. Draw seven ladders and seven snakes which connect different squares to each other. On other squares, write the following instructions:

- Your crops fail, go back three spaces
- You are not allowed to go to school, go back three spaces
- You have a successful harvest and sell all your produce at market, go forward three spaces
- You get a grant to start up a small business, go forward three spaces

You will need one marker for each player and a dice. Roll the dice and move the marker that number of spaces. If you land on a ladder, you can climb up it if you give a reason why you might be 'climbing out of poverty'. If you land on a snake, you must slide down it unless you can give a reason why you might 'slide into poverty'. If you give a good reason, you don't have to slide down the snake. The first to space 100 is the winner!

Fundraising idea! Organize a games tournament. Charge a small fee for all players. Teams of children could play against teams of adults! Ask local businesses to sponsor the event.



– World Thinking Day 2010

activities

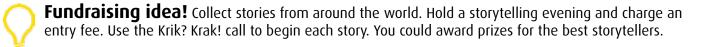
1	5	

Quality of life: Draw a picture of a girl or boy – it could be yourself - in the middle of a piece of paper. On one side draw what his/her life will be like in ten years time if s/he has access to education, health care, good housing, food, etc. and on the other side, what his/her life will be if s/he does not have these things. You can choose to do this exercise including the effects on a family or community of different 'quality of life' levels.

Fundraising idea! Organize an exhibition of all the 'Quality of Life' pictures and display them in a public place. Charge a small entry fee and ask your community to come and see the pictures.



Krik? Krak! Traditional storytellers in Haiti call out 'Krik?' and their audience answers 'Krak!' before they begin telling their story. In a small group, each player thinks of a quick story featuring a Girl Guide or Girl Scout in another country. Using the Krik? Krak! call, go around the circle and hear all the stories.





Be a journalist! Interview three people about what food they have bought and why. Write a magazine article, commenting on whether they have made healthy food choices and if not, suggest alternative foods. Put all the articles together to make a 'Healthy food choices' magazine.

Fundraising idea! Print copies of the 'Healthy food choices' magazine and sell it for a small fee. Donate the proceeds to the World Thinking Day Fund.



Day in the life: Find out how children live in extreme poverty in another country. Imagine a 'day in the life' of someone of your age based on your findings and tell your group about it.



Older members: Local business connections. Invite two local business leaders from small or medium size companies to come and talk to your group about poverty and hunger within your country.



World Thinking Day 2010

5

activities



Fundraising idea! Challenge local business people to give up their luxuries and live in relative poverty for a weekend. Help them to promote the project and get sponsorship from their friends, family and other businesses.



Older members: Learn about **food subsidies**. Look at how your government's policies on this subject may affect other countries. Share your findings with your group.



Older members: Learn about **famines and famine theory**. Write an article about the benefits and costs of food aid. For example, food aid helps immediate hunger but it can be expensive and could harm local food production. Try to get your article published in a local newspaper.



Fundraising idea! Find out the daily wage in one of our featured countries. Raise funds by doing various events such as holding a cake sale to raise the equivalent of the daily wage for each member of your group.



Older members: Commercial/community debate. Split the group into 'commercial' and 'community', and hold a debate on the actions taken by local governments, businesses or individuals which could affect people's access to food. Think about limited access to food through environmental damage versus the country's need to grow economically. How would this affect the local community?



World Thinking Day 2010

Other useful resources available

- **World Thinking Day 2010 fundraising ideas sheet**. Find out more ideas to organize fundraising events.
- **Find out more about the five countries** where Girl Guiding and Girl Scouting is making a difference and the ways it challenges poverty:
 - <u>Haiti</u>
 - <u>Zimbabwe</u>
 - <u>Sudan</u>
 - <u>Georgia</u>
 - <u>Maldives</u>
- **<u>Factsheet on Millennium Development Goal 1</u>** from the WAGGGS Global Action Theme (GAT) curriculum.
- **The Right to Food: A Window on the World**. Cartoon book and activity guide published by WAGGGS and the Food and Agriculture Organization of the United Nations (FAO)
- **WAGGGS position statement 'Making Healthy Food Choices'**. The World Association of Girl Guides and Girl Scouts (WAGGGS) is committed to ensuring that girls and young women have access to knowledge which enables them to make healthy food choices. As the voice of girls and young women, WAGGGS had identified making healthy food choices a priority issue on which to take a stand and speak out.
- Information on <u>World Food Day</u>, from the Food and Agriculture Organization of the United Nations website.
- <u>Stand Up Against Poverty campaign</u>. Join the global movement to end poverty. The campaign takes place around 17 October every year. In many countries around the world thousands of people stand up and take action to fight poverty and hunger.
- <u>Centenary Celebration pack</u>. The pack is the first of three, one each year, which will provide ideas for different age groups to celebrate the centenary of Girl Guiding and Girl Scouting. This one includes activities and suggestions on how to incorporate the 'Plant' theme in the celebrations of 10 April 2010.